Hankison



75 to 2000 scfm (127 to 935 m³/h)

hankisonair.com

The FLEX Advantage

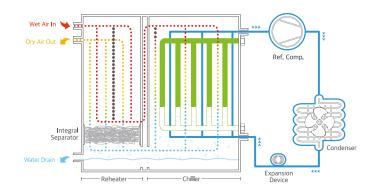
Utilizing the latest advancements in heat transfer technology, FLEX Series refrigerated dryers offer an innovative approach to efficiently remove liquid contamination from compressed air.

FLEX Series dryers are designed with 4-in-1 heat exchangers (patent pending) and a phase change material (PCM) encapsulated between the refrigeration and compressed air circuits, serving as a highly effective reservoir for thermal storage.

The PCM possesses high latent heat properties which enables it to thaw or freeze at a constant temperature. The phase change material will absorb heat from warm, moisture laden compressed air without a significant rise in temperature.

The phase change material stays colder for longer periods of time, cycling the refrigerant compressor less often than conventional energy saving designs.





Operating Principles

 The FLEX Series utilizes a phase change material (PCM) heat transfer medium between the refrigeration and compressed air circuits that serves as a reservoir for thermal storage.

2. The thermal reservoir is comprised of a patent pending heat exchanger filled with a phase change material that efficiently transfers heat energy through a "change of state".

The PCM changes from liquid to solid back to liquid in a continuous cycle.

3. The refrigeration circuit operates to cool down the PCM until it forms into a solid at which time the refrigeration system cycles off.

4. As the compressed air enters the PCM to air section of the heat exchanger, the PCM media absorbs heat from the airstream and begins to thaw the PCM media at a constant temperature.

5. When most of the PCM media has turned to liquid the refrigeration system cycles on to again cool down the PCM media turning it back into a solid.

6. This cycle repeats as required to meet the corresponding compressed air load on the FLEX dryer.

The FLEX Series provides cost-effective energy savings by matching electrical power consumed in direct proportion to air demand.

Energy Saving Solutions

The FLEX Series lowers air system power costs and improves productivity by matching power consumption to compressed air demand. In a typical manufacturing facility, up to 30% of electricity consumed is for generating and treating compressed air. To reduce total cost of operation and qualify for utility company incentive programs, proper air treatment equipment selection and application is required.

Load Matching Performance

Compressed air load profiles in most manufacturing facilities fluctuate. The FLEX Series provides costeffective energy savings by matching electrical power consumed in direct proportion to air demand. Linear load matching is achieved from 0% up to 100% demand.

Non-cycling dryers operate with the refrigeration compressor running continuously, regardless of inlet load conditions. Minimal energy savings are realized from 100% down to 0% inlet air load.

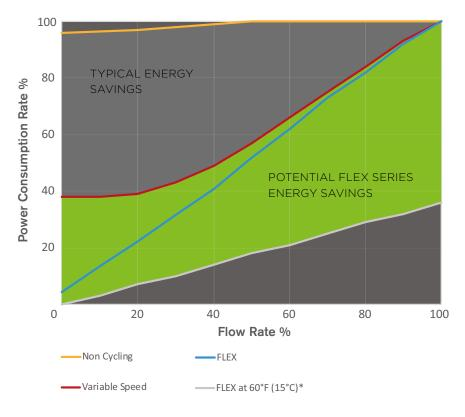
Linear Energy Savings

FLEX Series dryers automatically cycle (on/off) the refrigeration compressor in response to inlet load conditions. As the inlet air load is reduced, the power requirement to dry the air is matched in proportion to the demand. For example, at 60% inlet air load, a non-cycling dryer consumes 96% of the full load power consumption, a 4% energy savings. By comparison, at 60% inlet air load, the FLEX Series consumes only 60 % of the full load power, a 40% energy savings.

> Dryers are rated in a accordance to ISO 7183 standard rating conditions A2. (38°C / 100°F ambient)

* FLEX Series also shown at an ambient temperature of 60°F (15°C)

The power consumption data set forth above for non cycling dryers and variable speed dryers was obtained from an article titled "Cycling Refrigerated Dryers – Are Savings Significant?" published in Compressed Air Best Practices in November 2011. The power consumption data set forth above for the FLEX dryer is based on laboratory testing performed on a FLX 1.2 model dryer. We expect that power consumption data between non cycling, variable speed and the FLEX dryer would be consistent regardless of the size of the dryer.



Better by Design FLEX Series 75 to 2000 scfm



- 1. Stainless steel brazed plate 4-in-1 heat exchanger (patent pending), with phase change material reservoir
- The PCM thermal reservoir operates at a precise temperature to deliver a stable pressure dew point.
- Smooth, non-fouling stainless steel surfaces promote low resistance to flow, optimizing air system efficiency
- 2. No-air-loss, demand drain efficiently removes condensate without loss of compressed air
- Condensate drain lines terminate at discharge connections conveniently located on the side of the dryer
- Failure to discharge alarm on the operator interface enhances system reliability

3. High efficiency, up-flow aluminum air-cooled condenser

- Pulls ambient air through the condenser and releases from the top of the dryer condenser
- Provides cooler condensing air and greater efficiency

4. Reliable, semi-hermetic refrigerant compressors

- Environmentally friendly, globally accepted refrigerants
- Rugged design, for long-term operation

5. Moisture Separator

Stainless steel mesh design for the highest separation rates, independent of the flow, volume and speed

6. Controller with LCD display provides ease of monitoring and operating status

- Energy saving (%), dryer operating time, refrigeration compressor operating time, active fault message dew point status, and USB connection port to download operating data and upgrade firmware
- Remote monitoring capability RS485 communications port





International Air Quality Class Standards

FLEX Series refrigerated air dryers offer the perfect balance between technology and simplicity to dry compressed air systems to ISO 8573-1 Air Quality Class 4-5 pressure dew points.

ISO 8573-1 AIR QUALITY STANDARD

ISO 8573-1, the international standard for compressed air quality, defines the amount of contamination permissible in compressed air. The ISO standard identifies three primary forms of contamination in compressed air systems – solid particles, water and oil Contaminants are classified and assigned a quality class, ranging from Class 0, the highest purity level, to Class 6, the most relaxed.

Third Party Performance Certification

Hankison is a member of the Compressed Air and Gas Institute (CAGI), a non-profit organization that develops and publishes standards serving the compressed air industry.

CAGI members may participate in an independently controlled Performance Verification Program for refrigerated air dryers in the flow range of 50 scfm to 1000 scfm. Certification through a third party laboratory provides end-users an industry accepted basis for comparison of



refrigerated air dryer performance and selection.

Filtration Options



Option Pre-Filtration

NGF series - PF grade filtration - removes solid and oil contaminants from the air stream before entering the dryer.

ISO Air Quality Class:

- Solids Class 2
- Remaining Oil Class 4
- Removes solids 1.0 micron and larger
- Remaining oil content 2.0. mg/m³



Option After-Filtration

NGF series – HF grade filtration – provides high efficiency oil removal protecting downstream equipment.

ISO Air Quality Class:

- Solids Class 1
- Remaining Oil Class 1
- Removes 99.999+% of solids ≥ 0.01 micron
- Remaining oil content < 0.01 mg/m³

As an extra measure of protection, Hankison offers additional coverage beyond the standard 2-year warranty. Purchase a dryer with Filtration Package and the annual purchase of a maintenance kit and receive 3 years additional protection, parts and labor, a total of 5 years. All major components are covered.

Hankison[™]

Product Specifications

DRYER MODEL	INLET FLOW		PRESS. DROP	VOLTAGES	INLET/ OUTLET	OP. POWER	DIMENSIONS (H x W x D)	APPROX. WEIGHT
	SCFM	NM³/ H	PSID		IN	ĸw	IN (MM)	LBS (KG)
FLX 1.1	75	127	2.9	115/1/60	NPT 1"	0.54	30 x 14 x 24 (751 x 336 x 603)	120 (54.5)
FLX 1.2	100	170	3.0	115/1/60	NPT 1"	0.62	28 x 14 x 31 (711 x 363 x 781)	147 (66.5)
FLX 1.5	150	255	3.6	115/1/60	NPT 2"	1.04	30 x 18 x 36 (761 x 443 x 901)	203 (92)
FLX 2.1-4	200	340	2.2	460/3/60	NPT 2"	1.26	30 x 18 x 38 (761 x 443 x 961)	244 (111)
FLX 3.1	300	509	3.6	460/3/60	NPT 2"	1.99	36 x 19 x 44 (911 x 493 x 1111)	324 (147)
FLX 4.5	450	765	3.0	460/3/60	NPT 2"	3.23	41 x 20 x 49 (1032 x 494 x 1253)	366 (166)
FLX 5.5	550	935	3.0	460/3/60	NPT 2"	3.42	41 x 20 x 49 (1032 x 494 x 1253)	396 (180)
FLX 8.1	800	1300	3.7	460/3/60	FLG 3"	4.30	59 x 32 x 59 (1488 x 800 x 1494)	1056 (479)
FLX 10.1	1000	1700	5.0	460/3/60	FLG 3"	5.84	59 x 34 x 62 (1488 x 850 x 1572)	1211 (549)
FLX 12.5	1250	2150	4.6	460/3/60	FLG 4"	7.60	59 x 20 x 62 (1488 x 1000 x 1572)	1537 (697)
FLX 15.1	1500	2550	3.9	460/3/60	FLG 4"	9.00	59 x 39 x 62 (1488 x 1000 x 1572)	1766 (801)
FLX 20.1	2000	3400	3.1	460/3/60	FLG 4"	10.00	59 x 39 x 69 (1488 x 1000 x 1742)	2028 (920)

Water Cooled

DRYER MODEL	INLET	FLOW	PRESS. DROP	VOLTAGES	INLET/ OUTLET	OP. POWER	DIMENSIONS (H x W x D)	APPROX. WEIGHT
	SCFM	NM∛ H	PSID		IN	KW	IN (MM)	LBS (KG)
FLX 8.1-w	800	1300	4.1	460/360	FLG 3"	4.2	59 x 28 x 58 (1480 x 700 x 1460)	926 (420)
FLX 10.1-w	1000	1700	4.1	460/360	FLG 3"	5.4	59 x 28 x 58 (1480 x 700 x 1460)	1059 (480)
FLX 12.5-w	1250	2150	4.2	460/360	FLG 4"	7.1	59 x 28 x 64 (1480 x 700 x 1610)	1204 (546)
FLX 15.1-w	1500	2550	3.5	460/360	FLG 4"	7.1	78 x 32 x 58 (1964 x 800 x 1458)	1579 (716)
FLX 20.1-w	2000	3400	4.3	460/360	FLG 4"	8.5	78 x 32 x 65 (1964 x 800 x 1648)	1804 (818)

Performance data presented in accordance with ISO 7183 (Option A2) conditions: 100°F inlet temperature, 100°F ambient temperature and 100 psig conditions.



Capacity Correction Factors

To adjust the dryer capacity for non-standard conditions, use the Capacity Correction Factors (multipliers) from Tables 1, 2 and 3.

Table 1: Inlet Air Pressure


INLET AIR	75 PSIG	100 PSIG	120 PSIG	150 PSIG	225 PSIG
PRESSURE	5.2 BAR	6.9 BAR	8.3 BAR	10.3 BAR	15.5 BAR
Multiplier	0.86	1.00	1.04	1.09	1.15

Table 2: Inlet Air Temperature

INLET AIR TEMPERATURE	80°F/27°C	90°F/32°C	100°F/38°C	110°F/43°C	120°F/49°C
Multiplier	1.46	1.23	1.00	0.82	0.68

Table 3: Ambient Air Temperature

AMBIENT AIR TEMPERATURE	80°F/27°C	90°F/32°C	100°F/38°C	110°F/43°C	120°F/49°C
Multiplier	1.12	1.06	1.00	0.83	0.68



Refrigerated Compressed Air Dryers **FLEX Series**

75 to 2000 scfm (127 to 935 m³/h)

Design features, materials of construction and dimensional data, as described in this bulletin, are provided for your information only and should not be relied upon unless confirmed in writing. Please contact your local sales representative for product availability in your region.



Impulsora Zeus, S.A. de C.V. Miguel Hidalgo y Costilla 1415 Int.1616 Col. Monterrey Centro Monterrey Nuevo Leon 64000 Mexico. Tel:.(55)81 8378-2842 y 2845 www.zeus.mx



© Copyright Hankison 2024 HK_FLEX_US/05-2024/CI